

A YEAR IN REVIEW

United States District Court Southern District of Florida 400 North Miami Avenue Miami, Florida 33128 (305) 523-5100 www.flsd.uscourts.gov

Table of Contents

The District Judges of the District	3-7
The Magistrate Judges of the District	8-10
2020 and COVID-19	11
Special Events and Occasions	12-15
Statistical Charts and Graphs of Court Operations	 16-28



From left to right

Back row: Beth Bloom, Robert N. Scola, Jr., James I. Cohn, Kenneth A. Marra,


Donald M. Middlebrooks, William J. Zloch, Joan A. Lenard,

William P. Dimitrouleas, Jose E. Martinez, Marcia G. Cooke, Darrin P. Gayles,

Robin L. Rosenberg

Front row: Daniel T. K. Hurley, James Lawrence King, Chief Judge K. Michael Moore,

Donald L. Graham, Paul C. Huck



Judge Marcia G. Cooke

Nominated by: President George W. Bush Commission Date: May 18, 2004 J.D. Wayne State University Law School, 1977 B.S.F.S. Georgetown University, 1975

Judge Kathleen M. Williams

Nominated by: President Barack Obama Commission Date: August 4, 2011 J.D. University of Miami School of Law, 1982 B.A. Duke University, 1978

Judge Robert N. Scola, Jr.

Nominated by: President Barack Obama Commission Date: October 20, 2011 J.D. Boston College Law School, 1980 B.A. Brown University, 1977



Judge Darrin P. Gayles

Nominated by: President Barack Obama Commission Date: June 19, 2014 J.D. George Washington University Law School, 1993 B.A. Howard University, 1990



Judge Roy K. Altman

Nominated by: President Donald J. Trump Commission Date: April 9, 2019 J.D. Yale Law School, 2007 B.A. Columbia University, 2004



Judge Anuraag H. Singhal

Nominated by President: Donald J. Trump Commission Date: December 20, 2019 J.D. Wake Forest University School of Law, 1989 B.A. Rice University, 1986



Judge Beth Bloom

Nominated by: President Barack Obama Commission Date: June 24, 2014 J.D. University of Miami School of Law, 1988 B.S. University of Florida, 1984 A.A. Broward Community College, 1982



Judge Rodolfo A. Ruiz II

Nominated by: President Donald J. Trump Commission Date: May 3, 2019 J.D. Georgetown University Law Center, 2005 B.S. Duke University, 2002



Judge Aileen M. Cannon

Nominated by President: Donald J. Trump Commission Date: November 13, 2020 J.D. University of Michigan Law School, 2007 B.A. Duke University, 2003



Judge Robin L. Rosenberg

Nominated by: President Barack Obama Commission Date: July 24, 2014 J.D. Duke University School of Law, 1989 M.A. Duke University, 1989 B.A. Princeton University, 1983



Judge Rodney Smith

Nominated by: President Donald J. Trump Commission Date: June 14, 2019 J.D. Detroit College of Law (now Michigan State University College of Law), 1999 B.S. Florida A&M University, 1996




Senior Judge James Lawrence King

Nominated by: President Richard M. Nixon Commission Date: October 19, 1970 Honorary Doctorate of Humane Letters, St. Thomas University, 1992 LL.B. University of Florida College of Law, 1953 B.A.E. University of Florida, 1949 A.A. University of Florida, 1947




Senior Judge Jose A. Gonzalez, Jr.

Nominated by: President Jimmy Carter Commission Date: July 28, 1978 J.D. University of Florida College of Law, 1957 B.A. University of Florida, 1952



Senior Judge William J. Zloch

Nominated by: President Ronald Reagan Commission Date: November 4, 1985 J.D. Notre Dame Law School, 1974 B.A. University of Notre Dame, 1966



Senior Judge Federico A. Moreno

Nominated by: President George H. W. Bush Commission Date: July 16, 1990 J.D. University of Miami School of Law, 1978 B.A. University of Notre Dame, 1974



Senior Judge Donald L. Graham

Nominated by: President George H. W. Bush Commission Date: September 16, 1991 J.D. The Ohio State University College of Law, 1974 B.A. West Virginia State University, 1971




Senior Judge Daniel T. K. Hurley

Nominated by: President William J. Clinton Commission Date: March 11, 1994 J.D. George Washington University National Law Center, 1968 A.B. Saint Anselm's College, 1964



Senior Judge Joan A. Lenard

Nominated by: President William J. Clinton Commission Date: December 26, 1995 J.D. Antioch School of Law, 1976 B.A. Roger Williams College, 1973



Senior Judge Patricia A. Seitz

Nominated by: President William J. Clinton Commission Date: October 1, 1998 J.D. Georgetown University Law Center, 1973 B.A. Kansas State University, Manhattan 1968



Senior Judge Paul C. Huck

Nominated by: President William J. Clinton Commission Date: July 11, 2000 J.D. University of Florida College of Law, 1965 B.A. University of Florida, 1962



Senior Judge Kenneth A. Marra

Nominated by: President George W. Bush Commission Date: September 13, 2002 J.D. Stetson University College of Law, 1977 B.A. State University of New York at Stony Brook, 1973



Senior Judge James I. Cohn

Nominated by: President George W. Bush Commission Date: August 1, 2003 J.D. Cumberland Law School, 1974 B.A. University of Alabama, 1971



From left to right


Back row: Patrick M. Hunt, Alicia M. Otazo-Reyes, Jonathan Goodman, Edwin G. Torres,

Patrick A. White, Andrea M. Simonton, John J. O'Sullivan, James M. Hopkins,

Chris M. McAliley, Dave Lee Brannon, William Matthewman

Front row: William C. Turnoff, Barry L. Garber (recalled), Chief Magistrate Judge Barry S.

Seltzer, Peter R. Palermo (recalled), Lurana S. Snow





Magistrate Judge Jared M. Strauss

Initial appointment: January 29, 2020

2020 and COVID-19


In order to protect the Judges, staff and public, the Court has installed plexiglass dividers in the Courtrooms.



Furthermore, the Court installed temperature scanners at all entrances of the Courthouses.



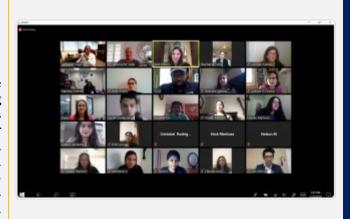




Judges and Lawyers Step Up to Provide Distance Learning During COVID-19 Crisis

By U.S. District Judge Beth Bloom

While federal courthouses and schools are closed, lawyers and judges are not slowing down when it comes to teaching students about the judicial system. On May 19, our Court and leaders from the South Florida Chapter of the Federal Bar Association brought Law Day into the homes of 53 students and faculty from Hialeah Gardens Senior High School's Law Academy. To read more, click here.



1,148

Attorneys Admitted to the SDFL Bar in 2020

3,151

Zoom Hearings completed in 2020 4,046,446 Meeting Minutes 56,447 Participants

2

New United States District Judges

Anuraag H. Singhal

Aileen M. Cannon

L

New United States Magistrate Judge

Jared M. Strauss

Civil Discourse – District Judge Roy K. Altman Nova Southeastern University's Forensics Program January 17, 2020





Civil Discourse - Magistrate Judge Jonathan Goodman Hialeah Gardens Senior High School January 24, 2020



Black History Month Miami February 25, 2020 District Judge Darrin P. Gayles

(Chair - Committee to Oversee Events Commemorating Black History Month)



Black History Month Fort Pierce February 26, 2020



Informal Swearing In - District Judge Aileen M. Cannon November 23, 2020



Naturalization Ceremonies Held Throughout 2020

During 2020, twenty-three naturalization ceremonies were held in Miami, Fort Lauderdale and West Palm Beach conducted by District and Magistrate Judges. Due to COVID-19, ceremonies were held at local United States Citizenship and Immigration Services Offices, virtually via Microsoft Teams and WebX. Before COVID-19, new citizens enjoyed ceremonies that often included a professional singer performing patriotic songs and the Coast Guard opening the ceremony by posting the colors. A few hundred people could attend these events but with the pandemic, family and friends must now wait outside. Though more reserved than usual, these ceremonies are no less important or meaningful than before.

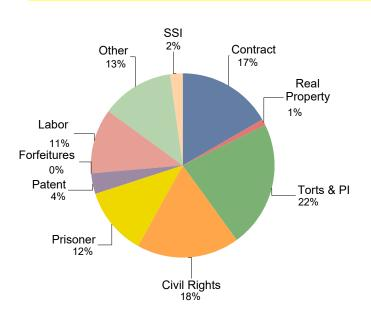
Taking the Oath of Allegiance and embracing U.S. citizenship is a remarkable act of patriotism for those who choose to make a permanent commitment to the United States. In taking the Oath of Allegiance to support and defend the Constitution and laws of the United States of America, these new citizens have gained important new rights and responsibilities, along with ownership in America's future.

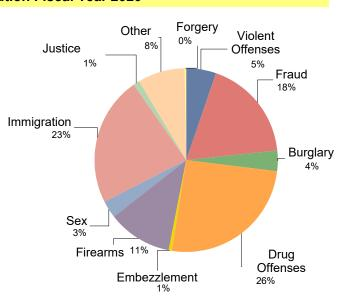


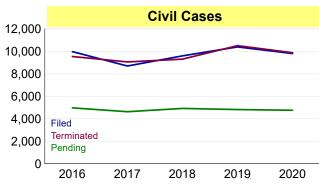
UNITED STATES DISTRICT COURT SOUTHERN DISTRICT OF FLORIDA DISTRICT CASELOAD INFORMATION

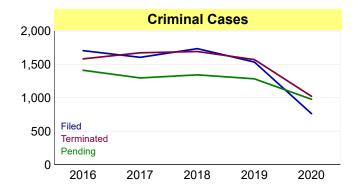
	2016	2017	2018	2019	2020	% Change 2019-2020	% Change 2016-2020			
	FILINGS									
Civil Cases	9,974	8,700	9,602	10,395	9,808	-5.6%	-1.7%			
Criminal Cases	1,705	1,605	1,735	1,534	762	-50.3%	-55.3%			
Criminal Defendants	2,481	2,394	2,393	2,080	970	-53.4%	-60.9%			
Total Cases	11,679	10,305	11,337	11,929	10,570	-11.4%	-9.5%			
			TERMINATI	IONS						
Civil Cases	9,546	9,060	9,307	10,512	9,874	-6.1%	3.4%			
Criminal Cases	1,582	1,673	1,692	1,572	1,022	-35.0%	-35.4%			
Criminal Defendants	2,354	2,528	2,428	2,177	1,413	-35.1%	-40.0%			
Total Cases	11,128	10,733	10,999	12,084	10,896	-9.8%	-2.1%			
PENDING										
Civil Cases	4,969	4,628	4,923	4,820	4,761	-1.2%	-4.2%			
Criminal Cases	1,411	1,297	1,343	1,283	977	-23.9%	-30.8%			
Criminal Defendants	2,137	1,971	1,961	1,877	1,404	-25.2%	-34.3%			
Total Cases	6,380	5,925	6,266	6,103	5,738	-6.0%	-10.1%			

Civil & Criminal Distribution Fiscal Year 2020









Civil Case Filings Fiscal Year 2020 (Oct 1 - Sep 30) Contract Other -Social Security **Labor Suits** Real Property 13% 17% Patent, 11% Copyright & Trademark 22% 0% 12% Forfeitures & Torts & Personal 18% Penalties Injury **Prisoner Suits**

Selected Civil Filings Fiscal Year (Oct 1 - Sep 30)

Civil Rights



Notes: Includes original and reopened filings. Excludes miscellaneous filings.

Source: Administrative Office of the United States Courts. Judicial Business of the U.S. Courts (2010-2020). Table: C3. http://www.uscourts.gov/Statistics/JudicialBusiness.aspx

Civil Filings

Fiscal Year (Oct 1 - Sep 30)

	2019	2020	Change
Civil Rights	2,824	1,757	-37.8%
Contract	1,653	1,638	-0.9%
Forfeitures & Penalties	19	15	-21.1%
Labor Suits	1,290	1,116	-13.5%
Patent, Copyright & Trademark	489	347	-29.0%
Prisoner Suits	968	1,175	21.4%
Real Property	99	105	6.1%
Social Security	165	227	37.6%
Torts & Personal Injury	1,403	2,190	56.1%
Other	1,485	1,238	-16.6%
Total	10,395	9,808	-5.6%

Civil Filings Fiscal Year 2020 (Oct 1 - Sep 30)

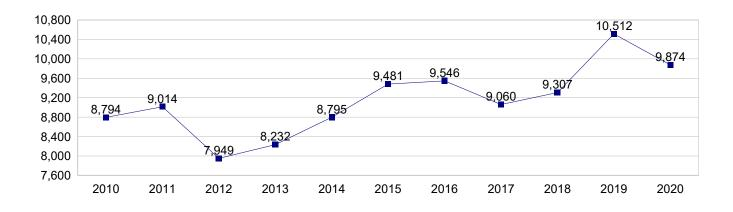


Notes: Includes original and reopened filings. Excludes miscellaneous filings.

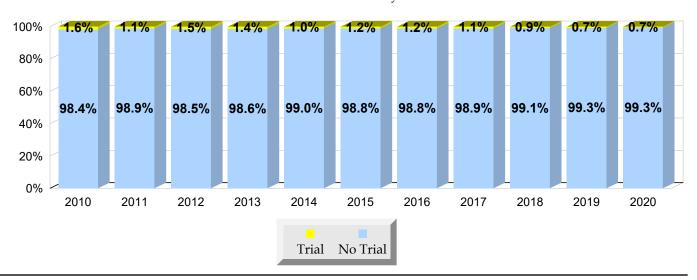
 $Source: Administrative\ Office\ of\ the\ United\ States\ Courts.\ Judicial\ Business\ of\ the\ U.S.\ Courts\ (2019-2020).\ Table:\ C3.$

http://www.uscourts.gov/Statistics/JudicialBusiness.aspx

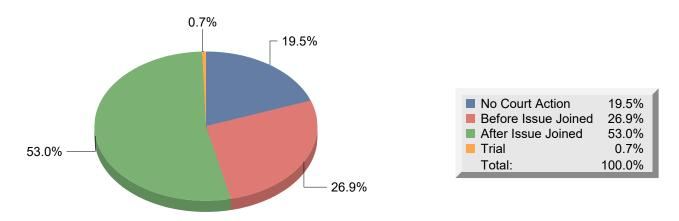
Civil Cases Terminated Fiscal Year (Oct 1 - Sep 30)



Civil Cases Terminated by Trial



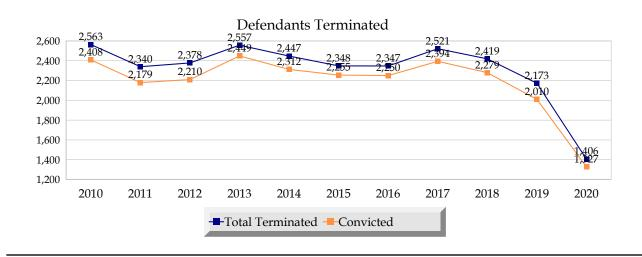
Progress at Termination Fiscal Year 2020 (Oct 1 - Sep 30)



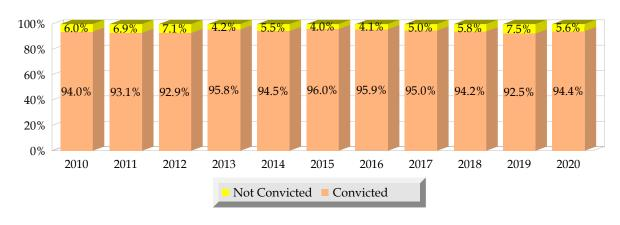
Sources: CM/ECF; Administrative Office of the United States Courts. Judicial Business of the U.S. Courts (2010-2020). Table: C. http://www.uscourts.gov/Statistics/JudicialBusiness.aspx

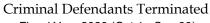
STATISTICS - CRIMINAL

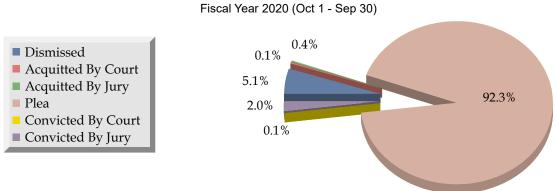
Criminal Defendants Terminated Fiscal Year (Oct 1 - Sep 30)



Rates of Conviction



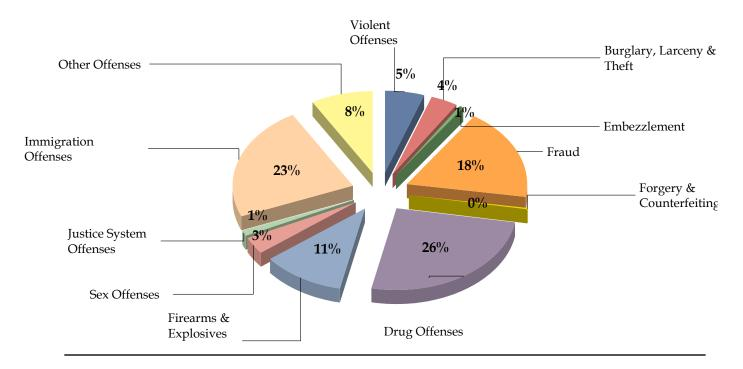




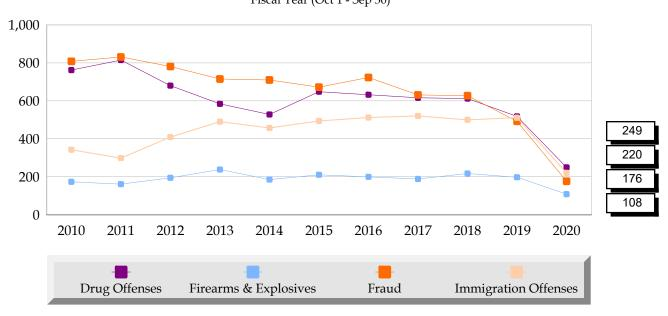
Source: Administrative Office of the United States Courts. Judicial Business of the U.S. Courts (2010-2020). Table: D-7. http://www.uscourts.gov/Statistics/JudicialBusiness.aspx

STATISTICS - CRIMINAL

Criminal Defendants Commenced Fiscal Year 2020 (Oct 1 - Sep 30)



Selected Criminal Defendants Commenced Fiscal Year (Oct 1 - Sep 30)



Source: Administrative Office of the United States Courts. Judicial Business of the U.S. Courts (2010-2020). Tables: D,D-3. http://www.uscourts.gov/Statistics/JudicialBusiness.aspx

STATISTICS - CRIMINAL

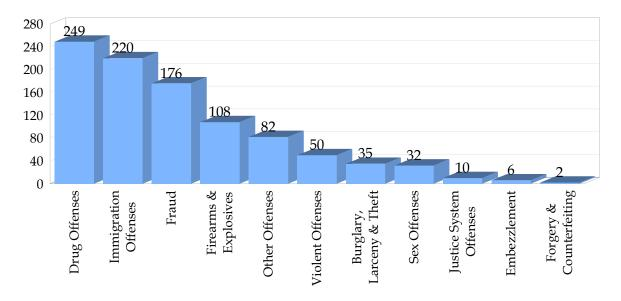
Criminal Defendants Commenced

Fiscal Year (Oct 1 - Sep 30)

	2019	2020	Change
Burglary, Larceny & Theft	51	35	-31.4%
Drug Offenses	518	249	-51.9%
Embezzlement	12	6	-50.0%
Firearms & Explosives	197	108	-45.2%
Forgery & Counterfeiting	3	2	-33.3%
Fraud	492	176	-64.2%
Immigration Offenses	511	220	-56.9%
Justice System Offenses	21	10	-52.4%
Sex Offenses	67	32	-52.2%
Violent Offenses	69	50	-27.5%
Other	139	82	-41.0%
Total	2,080	970	-53.4%

Criminal Defendants Commenced

Fiscal Year 2020 (Oct 1 - Sep 30)

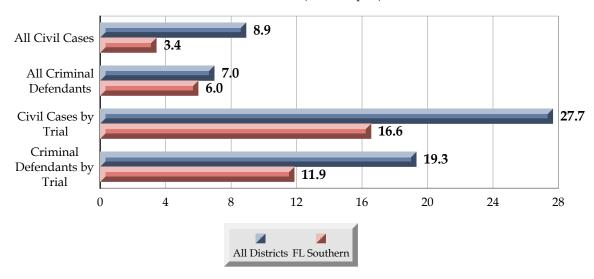


STATISTICS - DISPOSITION TIMES

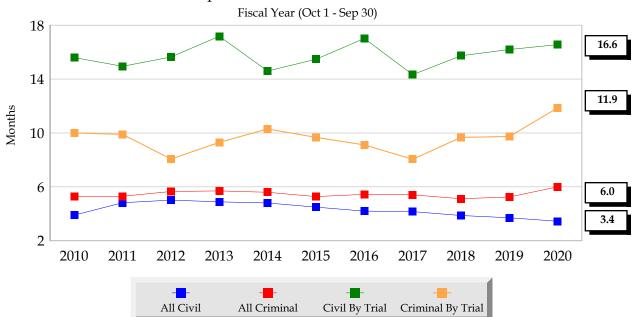
Median Months Filing to Disposition

Disposition Time Comparison

Fiscal Year 2020 (Oct 1 - Sep 30)



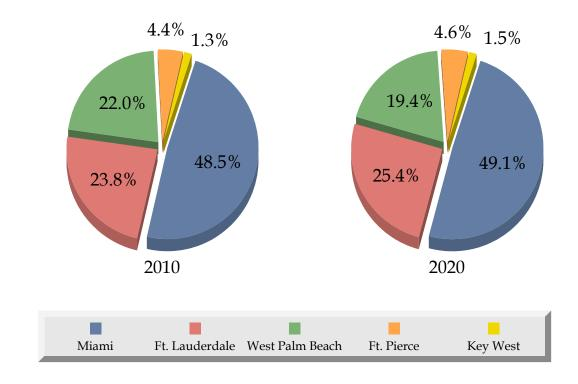
Disposition Time - Florida Southern



Source: Administrative Office of the United States Courts. Judicial Business of the U.S. Courts (2010-2020). Tables: C-5, D-6. http://www.uscourts.gov/Statistics/JudicialBusiness.aspx

STATISTICS - TOTAL FILINGS

Civil and Criminal Filings by Division Fiscal Year (Oct 1 - Sep 30)



	Civil Filings		Criminal Filings			Total Filings			
	2010	2020	Change	2010	2020	Change	2010	2020	Change
Miami	4,195	4,782	14.0%	925	403	-56.4%	5,120	5,185	1.3%
Ft. Lauderdale	2,175	2,479	14.0%	333	207	-37.8%	2,508	2,686	7.1%
West Palm Beach	2,148	1,959	-8.8%	174	96	-44.8%	2,322	2,055	-11.5%
Ft. Pierce	373	441	18.2%	95	42	-55.8%	468	483	3.2%
Key West	105	147	40.0%	33	14	-57.6%	138	161	16.7%
District	8,996	9,808	9.0%	1,560	762	-51.2%	10,556	10,570	0.1%

Notes: Includes original and reopened filings. Excludes miscellaneous filings.

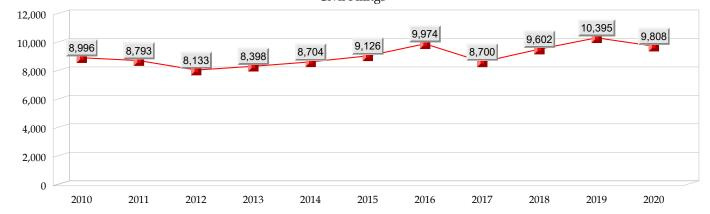
 $Source: CM/ECF; Administrative\ Office\ of\ the\ United\ States\ Courts.\ Judicial\ Business\ of\ the\ U.S.\ Courts\ (2010,2020).\ Tables:\ C,\ D.$

http://www.uscourts.gov/Statistics/JudicialBusiness.aspx

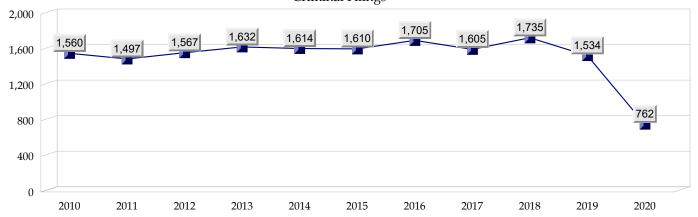
STATISTICAL CHARTS AND GRAPHS OF COURT OPERATIONS TOTAL FILINGS

Case Filings Fiscal Year (Oct 1 - Sep 30)

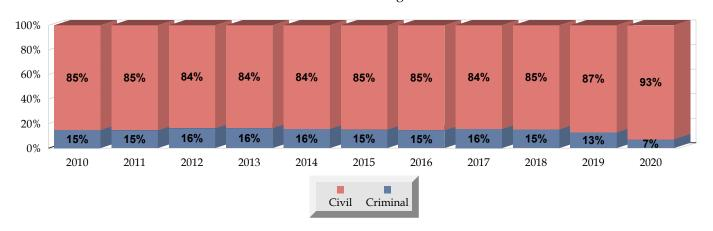




Criminal Filings



Share of Total Filings

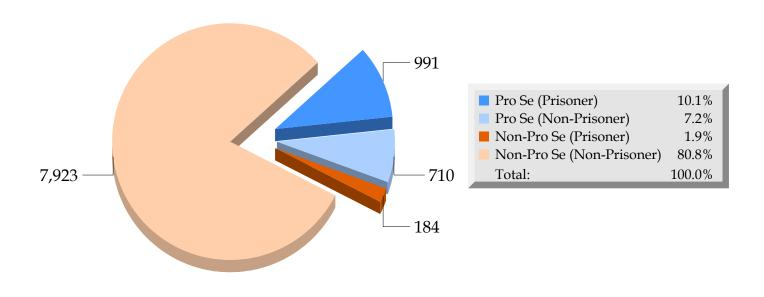


 $Notes: Includes\ original\ and\ reopened\ filings.\ Excludes\ miscellaneous\ filings.$

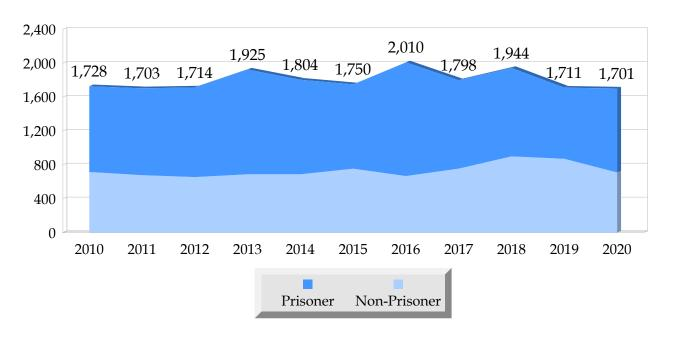
Source: Administrative Office of the United States Courts. Judicial Business of the U.S. Courts (2010-2020). Tables: C, D.

http://www.uscourts.gov/Statistics/JudicialBusiness.aspx

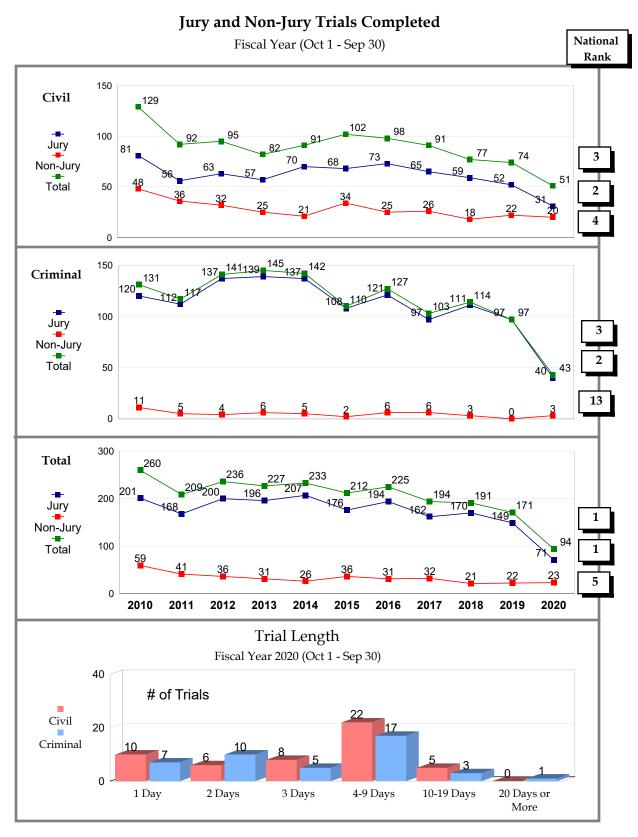
Pro Se Case Filings Fiscal Year 2020 (Oct 1 - Sep 30)



Pro Se Case Filings Fiscal Year (Oct 1 - Sep 30)



STATISTICS - TRIALS



Source: Administrative Office of the United States Courts. Judicial Business of the U.S. Courts (2010-2020). Tables: T-1, T-2, T-4, T-5.

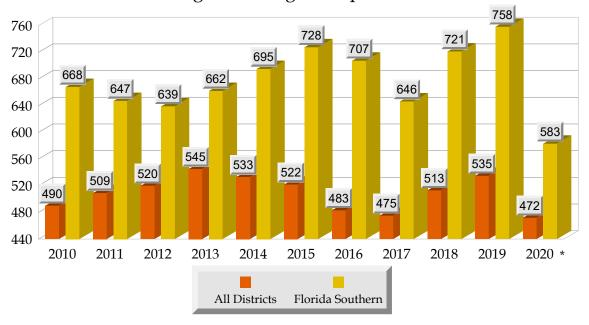
http://www.uscourts.gov/Statistics/JudicialBusiness.aspx

STATISTICS - WEIGHTED FILINGS

Weighted Filings per Authorized Judgeship

Fiscal Year (Oct 1 - Sep 30)

Weighted Filings Comparison



^{* 2020:} Excludes FL,N (35,559 weighted filings per judge). Including FL,N national weighted filings: 681.

Weighted Filings Detail - Florida Southern

Fiscal Year (Oct 1 - Sep 30)

<u>Year</u>	<u>Civil</u>	<u>Criminal</u>	Supervised	<u>Total</u>	<u>National</u>
			<u>Release</u>		<u>Rank</u>
2010	540	124	3.47	668	8
2011	511	133	3.30	647	13
2012	507	128	3.52	639	13
2013	537	121	3.50	662	12
2014	576	115	3.73	695	7
2015	604	120	3.63	728	6
2016	512	192	3.00	707	7
2017	459	184	3.41	646	11
2018	527	191	3.20	721	9
2019	599	156	3.33	758	8
2020	504	76	2.63	583	19

New weights beginning 2016. Not comparable to earlier years.